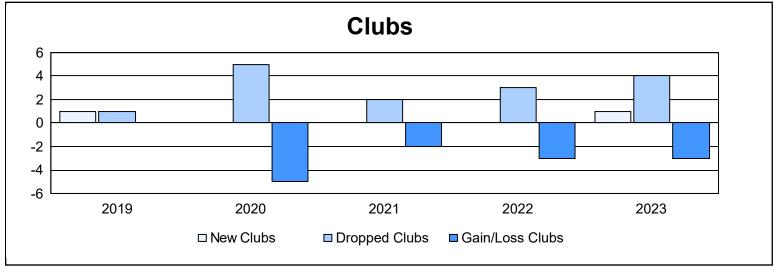
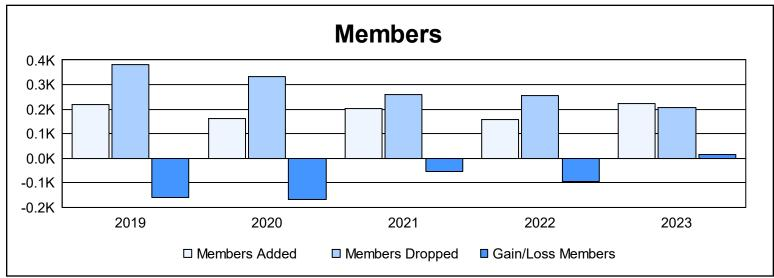
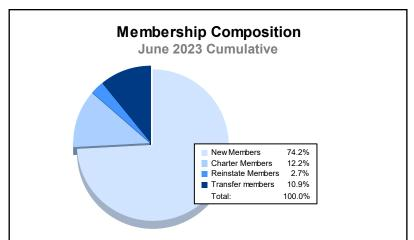
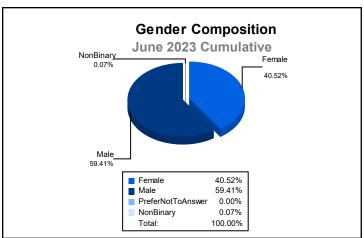
District 201Q1 As of June 2023 Cumulative

Year	New Clubs	Dropped Clubs	Gain/ Loss Clubs	New Members	Charter Members	Reinstate Members	Transfer Members	Total Member Added	Total Members Dropped	Gain/ Loss Members
2018-2019	1	1	0	148	41	8	22	219	380	-161
2019-2020	0	5	-5	132	3	12	16	163	332	-169
2020-2021	0	2	-2	165	3	8	27	203	258	-55
2021-2022	0	3	-3	125	7	4	23	159	255	-96
2022-2023	1	4	-3	164	27	6	24	221	205	16
Average	0	3	-3	147	16	8	22	193	286	-93









MBR0065 Page 2 of 2 5/10/2024 0:27:38PM